Kentucky Interagency Coordinating Council

January 12, 2023







AND FAMILY SERVICES

Kentucky Department for Public Health Mission and Vision in Action

Healthier People, Healthier Communities.

Our mission is to improve the health and safety of people in Kentucky through prevention, promotion and protection.

Prevention	Promotion	Protection
Diabetes Prevention	Immunizations	Prescription Assistance
Disease Surveillance	KEIS	Public Health and Disaster Preparedness
Environmental Inspections	Mobile Harm Reduction	Smoking Cessation
HANDS	Newborn Screening	WIC

Agenda

Welcome Review/Approval of October 2022 Minutes

Federal Update December 1 Child Count Review of the SPP/APR ICC Certification Vote OSEP Monitoring Update

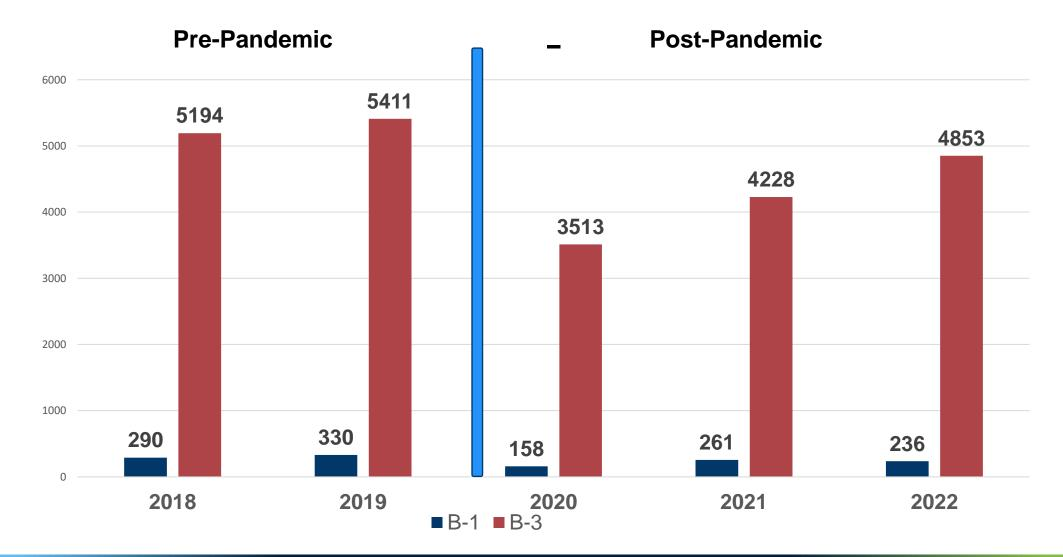
First Steps Operations Update

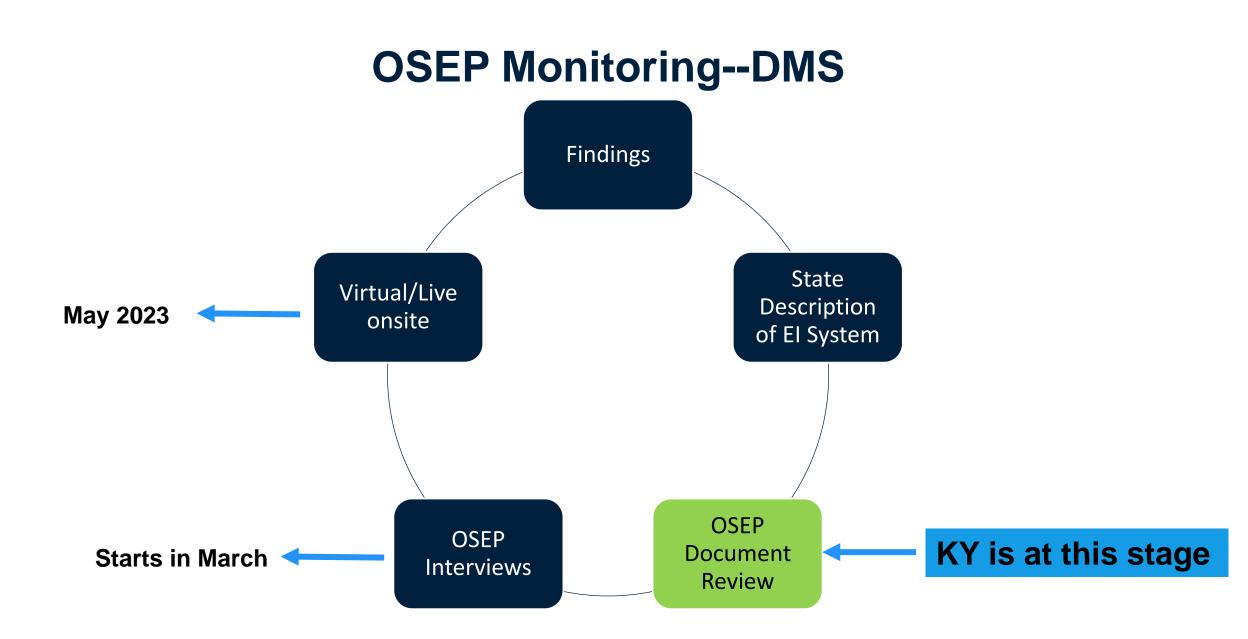
- SLA Staffing
- Compliance Monitoring
- Provider Updates
- Record Review

Public Comment

Future Meeting Dates Adjourn

5-year December 1 Child Count





FFY 2021 SPP/APR July 1, 2021-June 30, 2022

- Annual report to US Department of Education, Office of Special Education Programs
- Report based on federal fiscal year
- Reporting required by federal regulation since 2007



FFY21 SPP/APR Review: ICC Responsibility

- **34 CFR 303.604 Annual report to the Governor and to the Secretary.**
- ♥ (c)(1) The Council must -
- (i) Prepare and submit an annual report to the Governor and to the Secretary on the status of early intervention service programs for infants and toddlers with disabilities and their families under part C of the Act operated within the State; and
- (ii) Submit the report to the Secretary by a date that the Secretary establishes.
- (2) Each annual report must contain the information required by the Secretary for the year for which the report is made.

Indicator 1: Percent of infants and toddlers with IFSPs who receive the IFSP services within 30 days of IFSP meeting.

Target 100%

Results: 98.67%

Target Not Met, No Slippage


- Number of total children with an initial IFSP service: 5794
- Number of Children with timely IFSP services: 5717
- Number of children with late IFSP services: 77
- Range of days late: 1-67

Indicator 2: Percent of infants and toddlers with IFSPs who primarily receive services in the home or community-based settings

Target: 98.70%

Results: 99.83%

Target Met



Indicator 3: Child Outcomes KEDS Participation Rate

OSEP expects 65% of children reported in the 618 Exit Report are reported in Child Outcomes on the Annual Performance Report (APR).

The FFY21 rate is 54.82%; slightly lower than last year's rate of 55%. This is due to the lingering impact of the COVID-19 pandemic.

3A: Percent of infants and toddlers with IFSPs who demonstrate improved positive social-emotional skills (including social relationships)

Number of Children in data set: 2209

Summary 1: % who substantially increased rate of growth at exit Target: 64.10% Results=65.11%

Summary 2: % who were functioning within age expectations at exit Target: 44.10% Results=43.82%

Met A1, Did not meet A2

3B: Percent of infants and toddlers with IFSPs who demonstrate <u>improved acquisition and use of knowledge</u> and skills (including early language/communication)

Number of children in data set: 2209

Summary 1: % who substantially increased rate of growth at exit Target: 63.10% Results: 61.20%

Summary 2: % who were functioning within age expectations at exit Target: 42.10% Results: 47.58%

Did not meet Target 1; Met Target 2

3C: Percent of infants and toddlers with IFSPs who demonstrate use of appropriate behaviors to meet their <u>needs</u>

Number of children in data set: 2209

Summary 1: % who substantially increased rate of growth at exit Target: 62.10% Results: 61.21%

Summary 2: % who were functioning within age expectations at exit Target: 48.10% Results: 49.48%

Met Statement C2

Indicator 4: Family Outcomes

4A: % families who report that early intervention services have <u>helped the family</u> <u>know their rights</u>

Target 99.52%

Results: 98.46% Target Not Met

4B: % families who report that early intervention services have <u>effectively</u> <u>communicate their children's needs</u>

Target 99.03%

Results: 98.62% Target Not Met

4C: % families who report that early intervention services have <u>helped them to</u> <u>their children develop and learn</u>

Target 98.80%

Results: 97.97% Target Not Met

Indicator 5: Percent infants and toddlers birth to 1 with IFSPs

Kentucky Infant & Toddler Population: 50,391

0-1 with IFSPs: 261

Target: 0.64%

Results: 0.52%

Target Not Met

Significant improvement from FFY20.

Indicator 6: Percent of infants and toddlers birth to 3 with IFSPs

Kentucky Infant & Toddler population: 155,786

0-3 with IFSPs: 4,228

Target: 3.36%

Results: 2.71%

Did Not Meet Target FFY21 rate is higher than previous year.

Indicator 7: % eligible infants and toddlers with an initial evaluation and assessment and an initial IFSP meeting were conducted within 45-day timeline

Target: 100%

Results: 98.36%

Did Not Meet Target; No Slippage

Number of total children with an initial IFSP: 3110

Number of Children with timely IFSP: 3059

Number of children with late IFSPs: 51

Range of days late: 6-86

Indicator 8 A: % of toddlers exiting with <u>transition steps and</u> <u>services in the IFSP at least 90 days</u>, and at the discretion of all parties, not more than nine months, prior to the toddler's third birthday.

Target: 100%

Kentucky: 100%

8B: % of toddlers exiting has <u>notified the SEA and the LEA</u> where the toddler resides at least 90 days prior to the toddler's third birthday for potentially eligible Part B preschool services

Target: 100%

Kentucky: 100%

8C: % of toddlers exiting with timely transition planning for whom the lead agency has <u>conducted the transition conference</u> at least 90 days and not more than nine months, prior to the toddler's third birthday.

Target: 100%

Results: 99.81%

Did not meet Target/No Slippage

Number of total children potentially eligible for Part B: 3113

Number of Children with parent declination of meeting: 0

Number of Children with timely transition conference: 3107

Number of children with late conference: 6

Range of days late: 14-75

Indicator 9: Resolution Meetings Indicator 10: Mediation

 Indicator 9 is not applicable to Kentucky since Kentucky does not use the Part B due process system.

• Indicator 10 is not reported since Kentucky had zero mediations.

Indicator 11: State Systemic Improvement Plan (SSIP)

- SSIP for FFY20-FFY25 builds on the foundation of quality established in the first SSIP.
- Focus continues building family capacity to help their child's growth and development by use of evidence-based practices.
- New activities address equity, stakeholder engagement, final performance standards, rate re-structuring, and workforce recruitment and retention.

Indicator 11 State-identified Measurable Result (SiMR)

Average %	Maximum %	FFY21 Data	FFY21 Target	FFY20 Data	Status	Slippage
92	100	99.00%	99.11%	92.00%	NA	NA

Data results are from Section A of the Early Childhood Outcomes Survey. This survey is distributed to all families that received a IFSP service during FFY21. The survey is available in both English and Spanish. All families whose child received at least one early intervention service during the reporting period received a survey. The number of responses was 1163.

SSIP Improvement Strategies Addressed in FFY21

CEITMP

Rate Re-Structuring Workgroup

DCES Performance Standards Workgroup

General Supervision POE Workgroup



SSIP Next Steps

Continue improvement strategies for these activities:


- CEITMP
- Rate Restructuring
- DCES Performance Standards
- General Supervision

Start improvement strategy:


Child Find Campaign and develop related materials

KEIS Operations: Staffing

 Recent hires include two Administrative Specialists III : Meagan Preston and Keri Gregory.



Meagan joined the Billing Team.



Keri is working with Provider Enrollment and Family Share.

• Hiring temporary help is in process to work in Billing.

Compliance Monitoring

- No new formal complaints were received this quarter.
- One formal complaint received in the previous quarter was resolved.
 - Bluegrass POE—resulted in a professional development plan

Compliance Monitoring

4 billing audits resulted in findings of non-compliance

- Overlaps in visits
- No break for travel between visits
- Services billed with no child present
- Providing incorrect number of services
- Not using family resources/bringing toy bag
- Untimely documentation
- Untimely initial services

Provider Training

Staff is developing a new mandatory online training:

Improving Practice in KEIS: Effective Use of Provider Performance Standards and the Self-Assessment Tool

This training is related to the SSIP—the implementation of program standards.

Provider Training

Confidentiality training is required by federal regulations and conducted with contract execution.

42 agencies suspended until training competed 4 agency contracts terminated for noncompliance

Record Review

- 240 Record Reviews conducted since July
 - 169 eligibility determinations
 - 58 eligibility Intensive Level Evaluation
 - 5 intensive authorization
 - 8 service exceptions
- There is a slight increase over the same period FY 2022 (N=231)

Public Comment



Adjourn

