Healthy Tips for Picky Eaters



Do any of the statements below remind you of your child?

"Ebony will only eat peanut butter sandwiches!"

"Michael won't eat anything green, just because of the color."

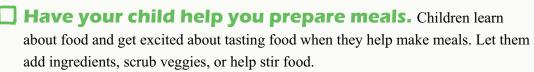
"Bananas used to be Matt's favorite food, now he won't even touch them!"

Your child may eat only a certain type of food or refuse foods based on a certain color or texture. They may also play at the table and may not want to eat. Don't worry if your child is a picky eater. Picky eating behavior is common for many children from the age of 2 to 5 years. As long as your child has plenty of energy and is growing, he or she is most likely eating enough to be healthy. If you have concerns about your child's growth or eating behavior, talk to your child's doctor.

How to cope with picky eating

Your child's picky eating is temporary. If you don't make it a big deal, it will usually end before school age. Try the following tips to help you deal with your child's picky eating behavior in a positive way. Check the ones that work for you and your child.

Let your kids be	"produce	pickers."	Let them pick out fruits
and veggies at the store.			





Offer choices. Rather than ask, "Do you want broccoli for dinner?" ask "Which would you like for dinner, broccoli or cauliflower?"

_____ Enjoy each other while eating family meals together.

Talk about fun and happy things. If meals are times for family arguments, your child may learn unhealthy attitudes toward food.

☐ Offer the same foods for the whole family.

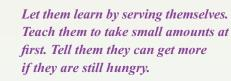
Don't be a "short-order cook," making a different meal for your child. Your child will be okay even if he or she does not eat a meal now and then.

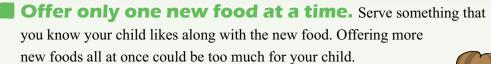


Trying new foods

Your child may not want to try new foods. It is normal for children to reject foods they have never tried before. Here are some tips to get your child to try new foods:







- **Be a good role model.** Try new foods yourself. Describe their taste, texture, and smell to your child.
- Offer new foods first. Your child is most hungry at the start of a meal.



They learn from watching you. Eat fruits and vegetables and your child will too.

Sometimes, new foods take time.

Kids don't always take to new foods right away. Offer new foods many times. It may take up to a dozen tries for a child to accept a new food.

Make food fun!

Help your child develop healthy eating habits by getting him or her involved and making food fun! Get creative in the kitchen with these cool ideas. Check the ones you try at home, and be sure to add your own ideas, too!

	ut a food into fun and easy shapes with cookie cutters.
Sr	ncourage your child to invent and help prepare new nacks. Create new tastes by pairing low-fat dressings or dips with vegetables. In y hummus or salsa as a dip for veggies.
	☐ Name a food your child helps create.
Make meals and memories together. It's a lesson they'll use for life.	Make a big deal of serving "Maria's Salad" or "Peter's Sweet Potatoes" for dinner.
	Our family ideas to make food fun:

For more great tips on these and other subjects, go to:

ChooseMyplate.gov/preschoolers/