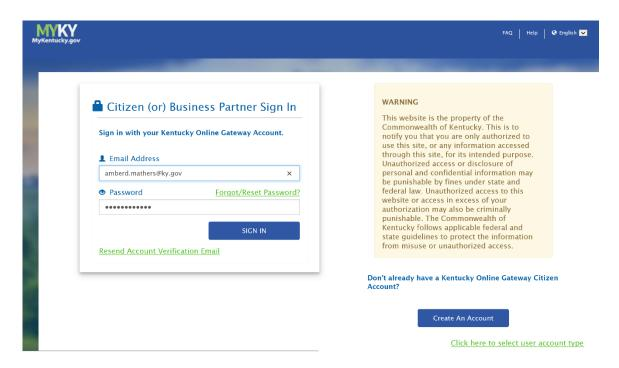
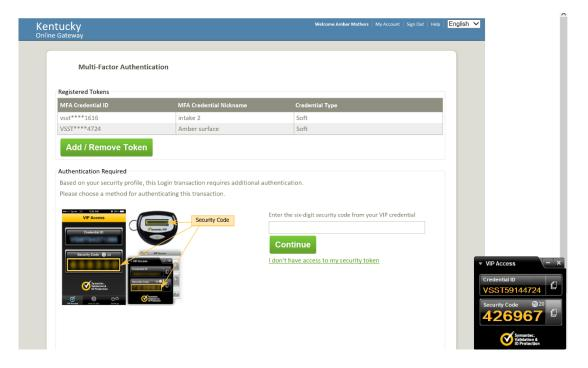
The Breast and Cervical Cancer Treatment Program (BCCTP) Administered through KY Department for Medicaid Services (DMS) For KY Women's Cancer Screening Program eligibles (KWCSP)

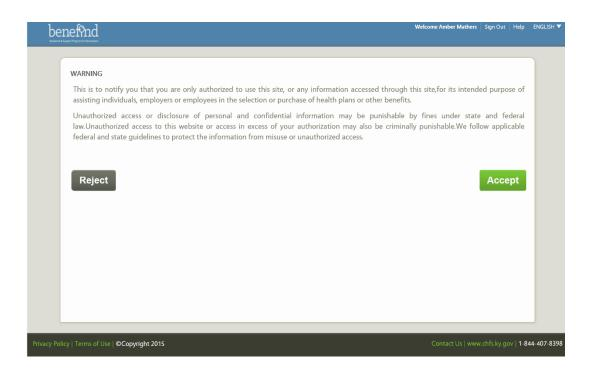
Step 1 Obtain access to MyKentucky.gov (MYKY) as a Business Partner Step 2 Sign in to MYKY



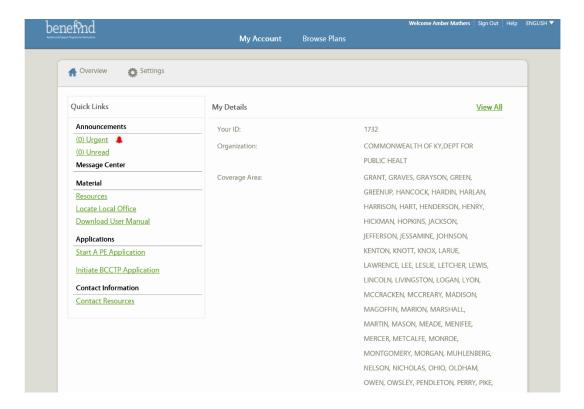
Step 3 Open VIP Access iconStep 4 Enter VIP Access six-digit security code



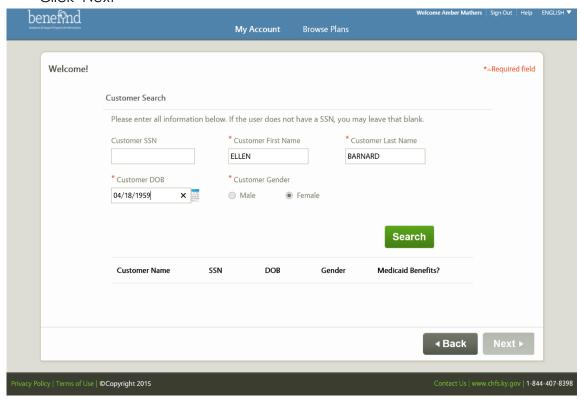
Step 5 Accept authorization statement



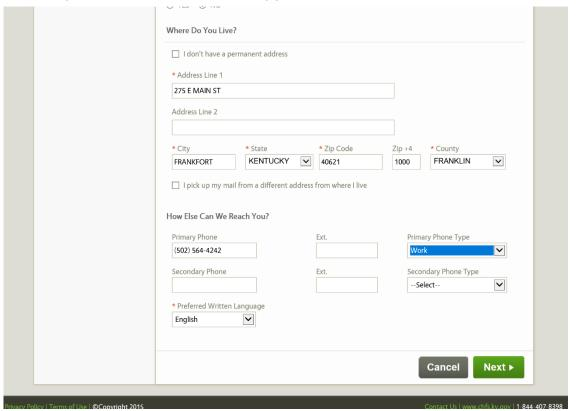
Step 6 Under Quick Links, click on Initiate BCCTP Application link



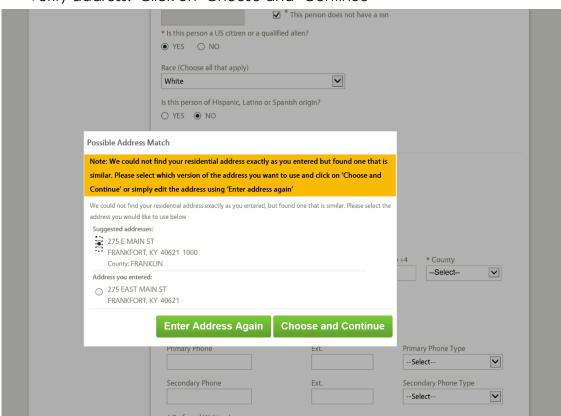
Step 7 Complete Customer Search information fields
 Step 8 Click 'Search' button - If a match is found, you cannot initiate a duplicate application
 Step 9 Click 'Next'



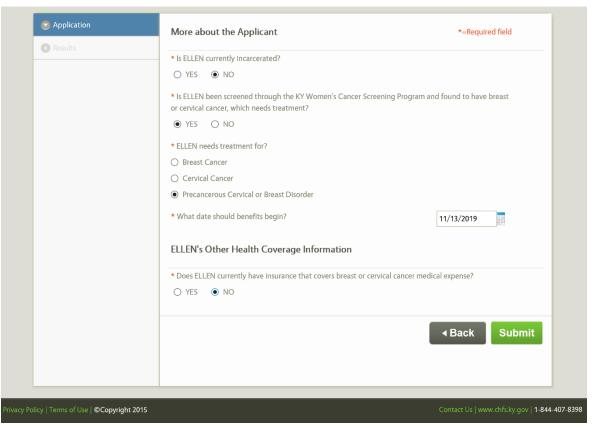
Step 10 Complete the 'More about the Applicant' screen information and click, 'Next'



Step 11 Verify address. Click on 'Choose and 'Continue'



Step 12 Complete information fields. Click 'Submit'



- Step 13 Application Results will appear
- Step 14 The BCCTP Confirmation screen will appear
- Step 15 Print **2 copies of the** BCCTP Confirmation screen. This **One** copy serves as the BCCTP

Card for the client. The other copy should be signed by the client and saved in the chart.

Extension Request process for BCCTP – Extension request are <u>not</u> available online

Step 16	Clinic sends MAP-813D BCCTP's Request for Extension form to treating physician
Step 17	Treating physician completes MAP-813D form and returns it to the clinic
Step 18	Clinic will fax completed MAP-813D to DMS' BCCTP Extensions at 502-564-0039
Step 19	Call DMS extension office at 502-564-6890, ext. 2278 or 2255, to ensure receipt and
	uninterrupted coverage
Step 20	Put a signed copy of the MAP-813D form in the patient's chart